
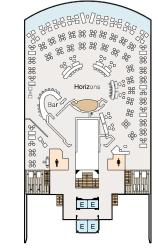
# MARINA & RIVIERA DECK PLANS


FORWARD

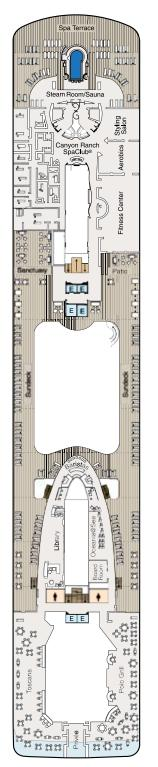
SHIPS' SPECIFICATIONS

Year Built: Marina 2011, Riviera 2012 Gross Tonnage: 66,084 Length: 784.9 feet Beam: 105.64 feet Cruising Speed: 20 knots Guest Decks: 11 Guest Capacity (Double Occupancy): 1,250 Staff Size: 800 Guest To Staff Ratio: 1.56 to 1 Nationality of Officers: European Country of Registry: Marshall Islands










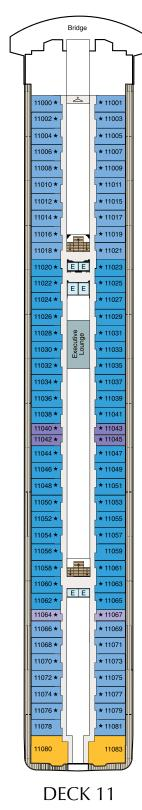
STATEROOM COLOR LEGEND

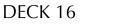


SYMBOL LEGEND #|† Restrooms

- || Connecting Staterooms
- E Elevator 스Launderette
- ★ Triple with Sofabed
- & Wheelchair Accessible

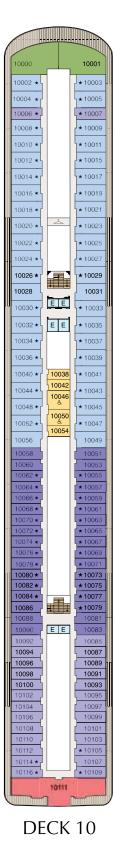


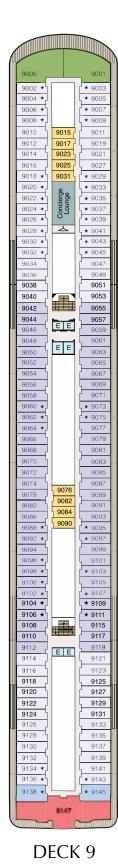


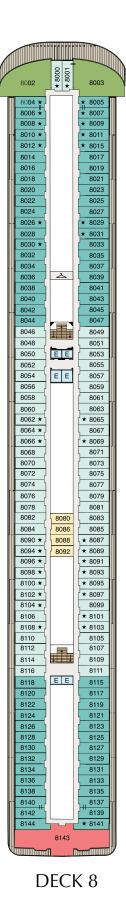


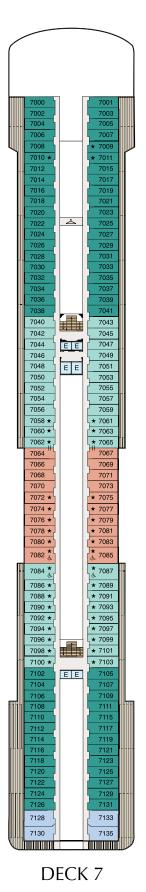
DECK 14

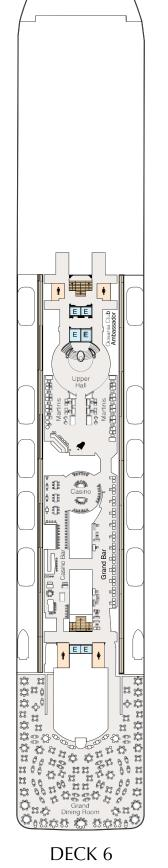
AFT

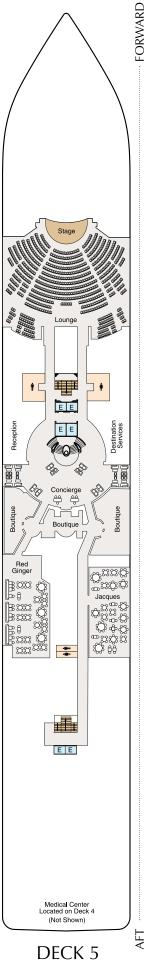













## MARINA & RIVIERA DECK PLANS

#### SHIPS' SPECIFICATIONS

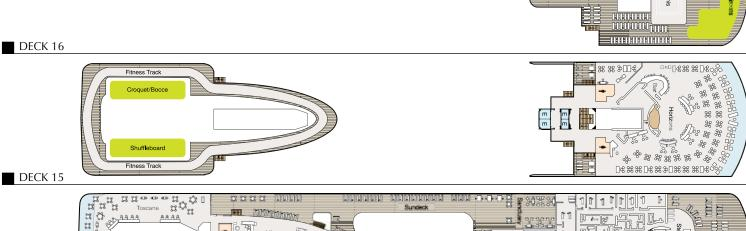
Year Built: Marina 2011, Riviera 2012 | Gross Tonnage: 66,084 | Length: 784.9 feet | Beam: 105.64 feet | Cruising Speed: 20 knots Guest Decks: 11 | Guest Capacity (Double Occupancy): 1,250 | Staff Size: 800 | Guest To Staff Ratio: 1.56 to 1 Nationality of Officers: European | Country of Registry: Marshall Islands

#### STATEROOM COLOR LEGEND



#### SYMBOL LEGEND

- | Restrooms
- E Elevator
- ∠ Launderette
- II Connecting Staterooms
- ★ Triple with Sofabed
- & Wheelchair Accessible




BYk '8 YW 'D'Ubg'9 ZYWjj Y'8 UhYg

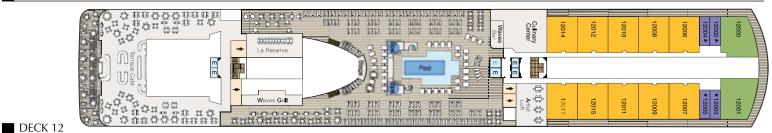
Paddle

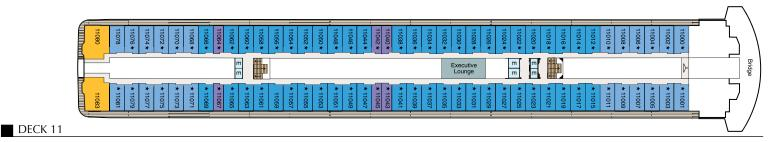
00000000

Tælā]æl#ÄÖ^&^{à^¦ÂIÊÉG€FH Üãçã∿¦ækkÖ^&^{ à^¦ÁFŒÉG€FH



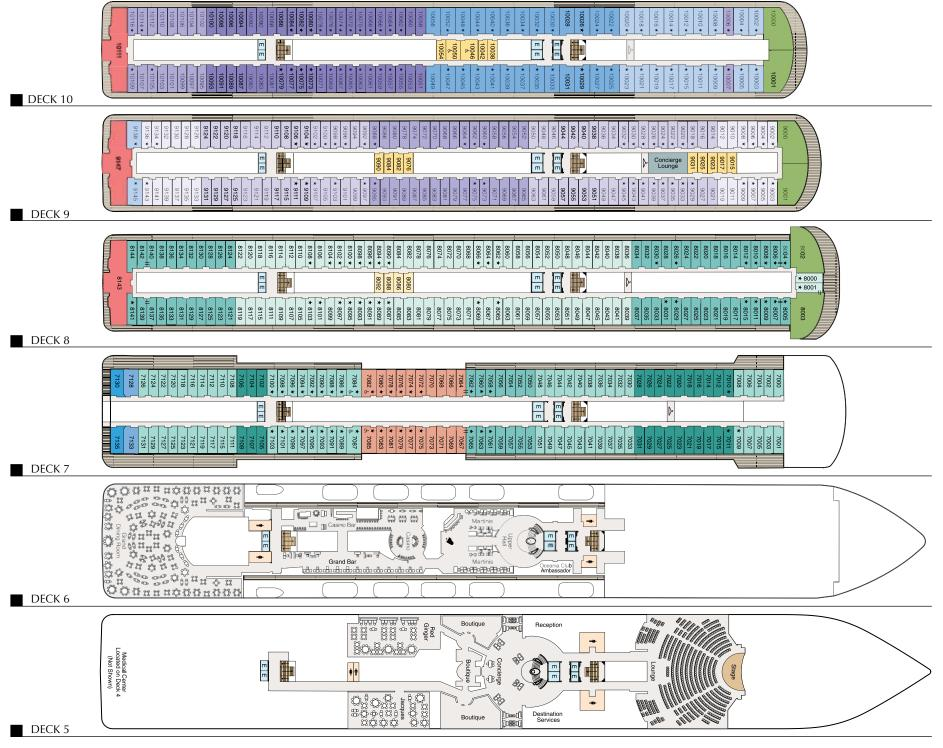






AFT

### 98



99