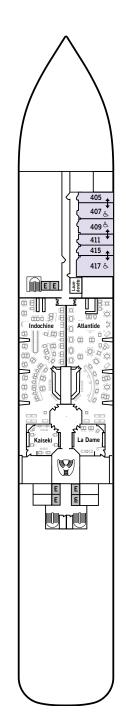

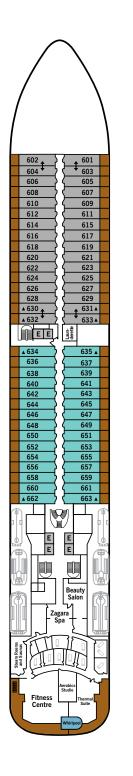
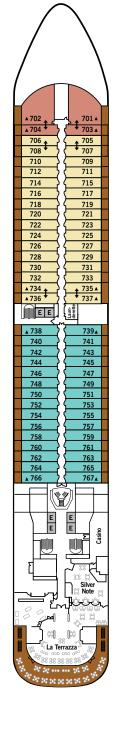
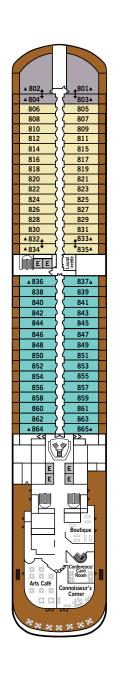
SILVER MUSE – Deck Plans

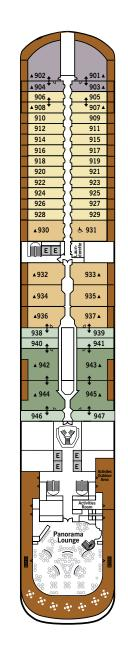


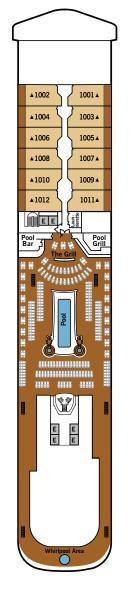


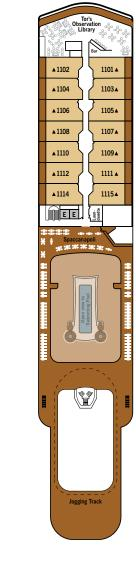












...............

SUITE CATEGORIES

Owner's Suite
Grand Suite
Royal Suite
Silver Suite
Deluxe Veranda Suite
Superior Veranda Suite
Classic Veranda Suite
Panorama Suite
Vista Suite

SPECIFICATIONS

Crew
Officers European
Guests
Tonnage
Length
Width 86 Feet / 27 Metre
Speed
Passenger Decks
3rd Guest Capacity
Connecting Suites
Built
Registry

DECK 4

Atlantide Indochine Kaiseki La Dame

by Relais & Châteaux

DECK 5

Reception/ **Guest Relations** Shore Concierge Dolce Vita Venetian Lounge

Cruise Consultant

DECK 6

Zagara Spa Beauty Salon Fitness Centre

DECK 7

La Terrazza Silver Note Casino

DECK 8

Connoisseur's Corner Boutiques Arts Café Conference/ Card Room

DECK 9

Panorama Lounge Activities Room & Outdoor Area

DECK 10

Pool Whirlpools The Grill Pool Bar & Grill Whirlpool Area

DECK 11

Tor's Observation Library Spaccanapoli Jogging Track

Suite diagrams shown are for illustration purposes only and may vary from actual square footage. Please refer to suite specifications for square footage.

- Butler service
- Refrigerator and bar setup stocked with your preferences
- Plush Etro® bathrobes
- BVLGARI® bath amenities, plus a choice of other European brands
- Complimentary Wifi for all suites
- Pratesi® fine bed linens
- Personalised stationery
- Umbrella • Hair dryer
- Wall mounted USB-C mobile device chargers
- Direct-dial telephone(s)

• iHome Radio / Alarm charging station (with USB cable or Qi wireless charging), NFC Bluetooth connectivity



OWNER'S SUITE

Available as a one-bedroom configuration or as a two-bedroom by adjoining with a Panorama suite (as illustrated)

ONE BEDROOM: 947-1055 SQ FT / 88-98 M² INCLUDING VERANDA (129 SQ FT / 12 M²)

TWO BEDROOM: 1281-1389 SQ FT / 119-129 M² INCLUDING VERANDA (129 SQ FT / 12 M²)

- Large teak veranda with patio furniture and floor-to-ceiling glass doors; bedroom two has additional large picture window
- Living room with sitting area; bedroom two has additional sitting area
- Separate dining area
- Twin beds or king-sized bed; bedroom two has additional twin beds or queen-
- Marbled bathroom with double vanity, separate shower and full-sized bath. plus a powder room; bedroom two has additional marbled bathroom with shower
- Savoir® Beds mattresses and a choice of pillows
- Walk-in wardrobe(s) with personal safe
- Vanity table(s)
- Writing desk(s)
- One 55" / 140 cm and one 42" / 106 cm flat-screen HD TV in main suite, plus two 42" / 106 cm flat-screen HD TVs in bedroom two
- Interactive Media Library
- Bose® Sound Touch 30 with Bluetooth connectivity
- Illy® espresso machine
- Unlimited Premium Wifi



GRAND SUITE

Available as a one-bedroom configuration or as two bedrooms by adjoining with a Veranda Suite (as illustrated).

DECK 8:

ONE BEDROOM: 1572 SQ FT / 146 M² INCLUDING VERANDA: (570 SQ FT / 53 M²) TWO BEDROOM: 1970 SQ FT / 183 M² INCLUDING VERANDA: (635 SQ FT / 59 M²)

DECK 9:

ONE BEDROOM: 1472 SQ FT / 137 M2 INCLUDING VERANDA: (474 SQ FT / 44 M²) TWO BEDROOM: 1873 SO FT / 174 M2 INCLUDING VERANDA: (538 SQ FT / 50 M²)

- Two teak verandas with patio furniture and floor-to-ceiling glass doors; bedroom two has additional veranda
- Living room with convertible sofa to accommodate an additional guest
- Sitting area; bedroom two has additional sitting area
- Separate dining area
- Twin beds or king-sized bed; bedroom two has additional twin beds or queen-
- Marbled bathroom with double vanity, separate shower and full-sized bath. plus a powder room; bedroom two has additional marbled bathroom with fullsized bath
- Savoir® Beds mattresses and a choice of pillows
- Walk-in wardrobe(s) with personal safe
- Vanity table(s)
- Writing desk(s)
- One 55" / 140 cm and one 42" / 106 cm flat-screen HD TV in main suite plus two 42" / 106 cm flat-screen HD TVs n bedroom two
- Interactive Media Library
- Bose® Sound Touch 30 with Bluetooth connectivity
- Illy® espresso machine
- Unlimited Premium Wifi



ROYAL SUITE

Available as a one-bedroom configuration or as a two-bedroom by adjoining with a Veranda suite (as illustrated)

ONE BEDROOM: 1130 SO FT / 105 M INCLUDING VERANDA (129 SQ FT / 12 M²)

TWO BEDROOM: 1528 SQ FT / 142 M2 INCLUDING VERANDA (194 SQ FT / 18 M²)

- Large teak veranda with patio furniture and floor-to-ceiling glass doors; bedroom two has additional veranda
- Living room with convertible sofa to accommodate an additional quest
- Sitting area; bedroom two has additional sitting area
- Separate dining area
- Twin beds or king-sized bed; bedroom two has additional twin beds or queensized bed
- Marbled bathroom with double vanity, separate shower and full-sized bath, plus a powder room; bedroom two has additional marbled bathroom withfull-sized bath
- Savoir® Beds mattresses and a choice of pillows
- Walk-in wardrobe(s) with personal safe
- Vanity table(s)
- Writing desk(s)
- One 55" / 140 cm and one 42" / 106 cm flat-screen HD TV in main suite, plus two 42" / 106 cm flat-screen HD TVs in bedroom two
- Interactive Media Library
- Bose® Sound Touch 30 with Bluetooth connectivity
- Illy® espresso machine
- Unlimited Premium Wifi



SILVER SUITE

Available as a one-bedroom configuration or as a two-bedroom by adjoining with a Panorama suite (as illustrated). One suite available as a wheelchair accessible suite.

ONE BEDROOM: 786 SQ FT / 73 M² INCLUDING VERANDA (129 SQ FT / 12 M2)

TWO BEDROOM: 1119 SQ FT / 104 M2 INCLUDING VERANDA (129 SQ FT / 12 M²)

- Teak veranda with patio furniture and floor-to-ceiling glass doors
- Living room with convertible sofa to accommodate an additional quest
- Sitting area
- Separate dining area
- Twin beds or king-sized bed
- Marbled bathroom with double vanity, full-sized bath, separate shower; bedroom two has additional marbled bathroom with full-sized bath
- Wheelchair accessible suite has a marbled bathroom with vanity and separate shower (no full-sized bath as illustrated)
- · A choice of pillows
- Walk-in wardrobe with personal safe
- Vanity table
- Writina desk
- Two 55" / 140 cm flat-screen HD TV in main suite, plus two 42" / 106 cm flatscreen HD TVs in bedroom two
- Interactive Media Library
- Unlimited Premium Wifi



DELUXE VERANDA SUITE SUPERIOR VERANDA SUITE CLASSIC VERANDA SUITE

Some Veranda Suites accommodate three guests. Deluxe Verandas offer preferred central location with identical accommodations to Classic and Superior Verandas.

387 SQ FT / 36 M² INCLUDING VERANDA (64 SQ FT / 6 M²)

- Teak veranda with patio furniture and floor-to-ceiling glass doors
- Sitting area
- Twin beds or queen-sized bed
- Marbled bathroom with vanity, full-sized bath, separate shower
- A choice of pillows
- Walk-in wardrobe with personal safe
- Writing desk
- Two 42" / 106 cm flat-screen HD TVs
- Interactive Media Library
- Unlimited Standard Wifi



PANORAMA SUITE

Available as a one bedroom configuration.

334 SQ FT / 31 M2 - DECK 9

- Sitting area
- Twin beds or queen-sized bed
- Marbled bathroom with vanity, full-sized bath, separate shower
- A choice of pillows
- Walk-in wardrobe with personal safe
- Writing desk • Two 42" / 106 cm flat-screen HD TVs
- Interactive Media Library

• Unlimited Standard Wifi



VISTA SUITE

Some Vista Suites are available as a wheelchair accessible suite

334 SQ FT / 31 M2 - DECK 4 WHEELCHAIR ACCESSIBLE SUITE: 440-646 SQ FT / 41-60 M²

- Sitting area
- Twin beds or queen-sized bed
- Marbled bathroom with vanity, full-sized bath, separate shower
- Wheelchair accessible suite has a marbled bathroom with vanity and separate shower (no full-sized bath as illustrated)
- A choice of pillows
- Walk-in wardrobe with personal safe
- Writing desk
- Two 42" / 106 cm flat-screen HD TVs
- Interactive Media Library
- Unlimited Standard Wifi















